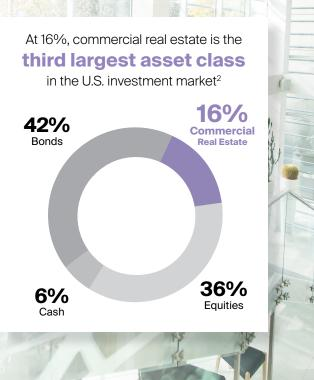


Are REITs underrepresented in your clients' portfolios?

If you are among the 83% of financial professionals who recommend the use of REITs¹, you recognize that:

- In addition to stocks, bonds and cash, commercial real estate is a fundamental asset class representing 16% of the U.S. investment market²
- REITs have been a low cost, effective and liquid means of investing in this asset class, allowing your clients to build a diversified portfolio that covers the entire U.S. investment market
- 3 Commercial real estate can bring unique attributes to a portfolio including:
 - A distinct economic cycle relative to most other stocks and bonds
 - Potential inflation protection
 - Reliable income returns³



Key Insights

Morningstar® Fact Sheets | Market Commentary

REITs are real estate working for you

The REIT approach to real estate investing provides investors with a straightforward and transparent means of accessing a fundamental asset class in order to pursue distinct goals.

Performance

The real estate market is the primary driver of REIT returns, therefore REITs may be used as a liquid proxy for gaining access to the entire commercial real estate asset class²

Liquidity

Bought and sold like other stocks, mutual funds and ETFs

Diversification

Historic low correlation with other stocks and bonds⁴

Income

Reliable income returns³ have been driven by high and growing income from rents plus capital appreciation over time

Inflation Protection

Due in part to the fact that many leases are tied to inflation and that real estate values have historically tended to increase in response to rising replacement costs **Key performance statistics through December 31, 2022 include:**

8.2%

The trailing 25-year annualized total return of the Index*

15

The total number of years out of the past 25 that the Index* has outperformed the S&P 500

4.0%

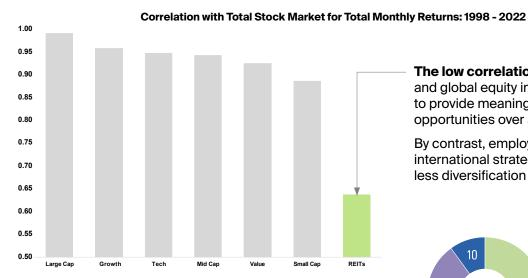
The dividend yield of the Index* (which was more than double the S&P 500 dividend yield of 1.7%) Why REITs

Morningstar® Fact Sheets | Market Commentary

Key performance data for the FTSE Nareit All Equity REITs Index through 12/31/22. For the latest data, visit reit.com/data-research

Exploring diversification opportunities

Over the past few decades, assets have become increasingly correlated. This has challenged advisors to identify investments to better diversify their clients' portfolios. Fortunately, REITs provide them access to meaningful diversification opportunities.⁶ In fact, according to Chatham Partners' research, the vast majority (83%) of advisors now invest their clients in REITs and the most frequently cited attribute they cite is "portfolio diversification." Following are illustrations of the low correlation REITs have had with the broad stock market and how they could improve a portfolio's risk-and-return profile.



The low correlation of REITs with U.S. and global equity indexes has continued to provide meaningful diversification opportunities over a 25-year period.5

By contrast, employing size, style or international strategies has provided less diversification benefit.5



Considering the impact on risk-and-return profiles

Morningstar has found that adding an allocation of REITs to a hypothetical portfolio:

- Increased returns without increasing risk (1972-2022)6
- Added meaningful diversification—other stocks are subject to the business cycle while REITs represent a separate and unique asset class subject to the real estate market cycle

REITs and Diversification

Morningstar® Fact Sheets | Market Commentary

reit.com/quickfacts


REITs

Achieving diversification through both traditional and modern property sectors

Over the past two decades, our work, shopping, and leisure activities have become increasingly connected to the digital world. As the economy has changed, the real estate that houses the economy has also evolved.

REITs are helping investors keep pace – with an effective, low cost and liquid way to invest in commercial real estate that not only captures essential traditional property sectors but also evolving sectors driven by the modern economy.

In fact, the share of the FTSE Nareit All Equity REIT index outside of the four "traditional" REIT property types is now at 60%⁷



REITs can help with other real estate diversification goals too – from a geographic footprint that can span more than 40 countries to REITs reporting best-in-class corporate responsibility profiles. **Learn more**

Modern Property Sectors

Morningstar® Fact Sheets | Market Commentary

What is an appropriate allocation to REITs?

The answer will vary based on each investor's goals, risk tolerance and investment horizon, but here are some key insights that can help:

- Multiple studies have found that the optimal REIT portfolio allocation may be between 5% and 15%.6
- David F. Swensen, PhD, noted late CIO of the Yale endowment and author of *Unconventional Success: A Fundamental Approach* to *Personal Investment*, recommended a 15% allocation to REITs in his model portfolio for investors.

5% to 15%



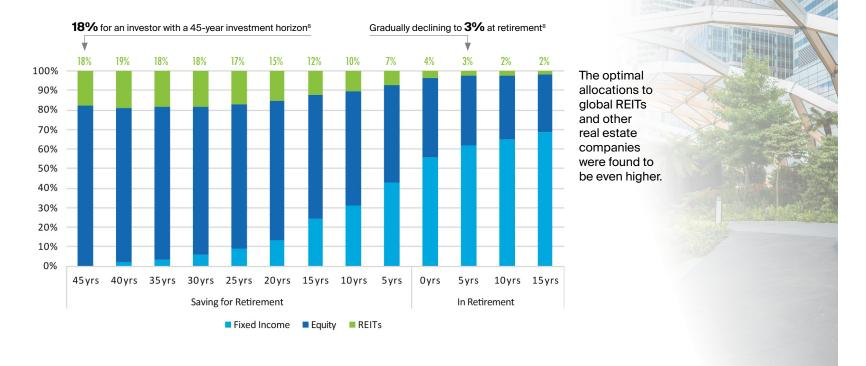


Further insight comes from Chatham Partners' research which found that advisors recommend allocations to REITs in the range of 4% to 12% – irrespective of the client's age – from early career to in retirement.¹

Morningstar® Fact Sheets | Market Commentary

How do lifestages affect the optimal REIT allocation?

As this Morningstar Glide Path Model shows, an optimal allocation for certain investors could start at 18% for an investor with a 45-year investment horizon, gradually declining to 3% at retirement and 2% after 15 years in retirement.⁸

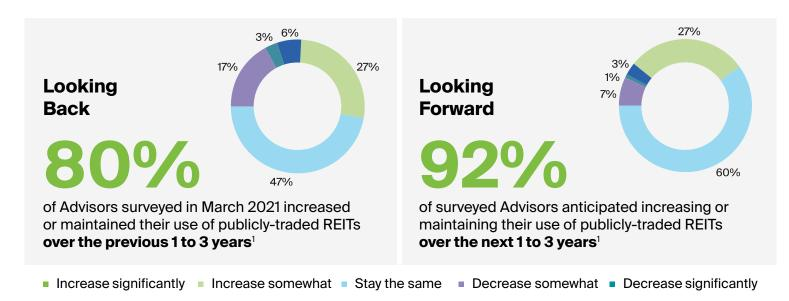


◆ The Role of Lifestages

Morningstar® Fact Sheets | Market Commentary

REIT utilization among financial advisors

As the risks and opportunities for investors continue to unfold, a majority of advisors continue to agree on the underlying long-term fundamentals that support the inclusion of REITs within a diversified portfolio.



◆ REIT Utilization

Monitoring trends the easy way

As in the past, Nareit's Market Commentary Blog offers observations about REITs, outlining both short and long-term risks and opportunities for investors as they evolve.

For the latest updates, click here

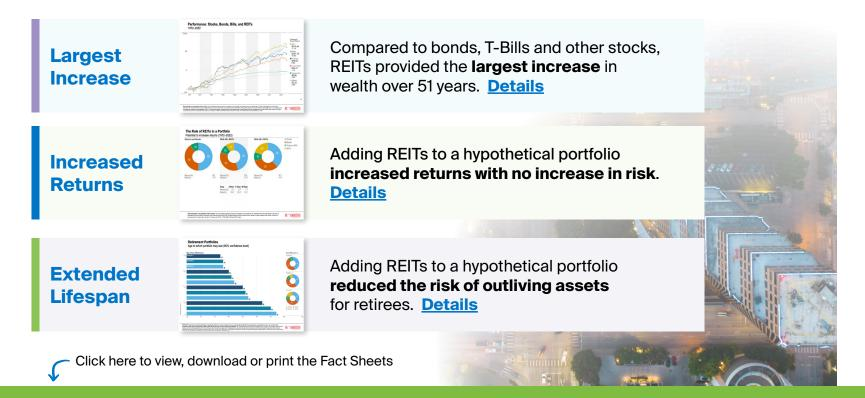


Morningstar® Fact Sheets | Market Commentary

Looking closer at REIT performance



Here's what these Morningstar® Fact Sheets reveal about past REIT performance for the 51-year period ending December 31, 2022 (the longest period for which data are available):



◆ Morningstar® Fact Sheets

Morningstar® Fact Sheets | Market Commentary

Get performance data for REIT mutual funds and ETFs

Nareit's free, searchable database is the only place you can:

- ▶ **RESEARCH** more than 300 REIT mutual funds and ETFs for your clients: <u>reit.com/investing/reit-funds</u>
- ▶ ACCESS performance details on individual REITs: reit.com/investing/reit-directory

Learn more at

Visit now for easy access to:

- Printable Morningstar Fact Sheets
- Featured Research
- Articles and Publications

- List of REIT Funds
- Searchable REIT Directory
- REIT FAQs and more

Additional Resources

Morningstar® Fact Sheets | Market Commentary

- 1. Source: Nareit sponsored REIT Utilization Study of 349 financial advisors by Chatham Partners, LLC, March 2021
- 2. Sources: Stock and bond data from Board of Governors of the Federal Reserve, Financial Accounts of the United States, 2022:Q4; commercial real estate market size data based on Nareit analysis of CoStar property data and CoStar estimates of commercial real estate market size.
- 3. Source: Nareit sponsored study by Wilshire Funds Management Income Oriented Portfolios Challenges and Solutions, October 2016
- 4. Source: CEM Benchmarking, 2022, available at https://www.reit.com/data-research/research/updated-cem-benchmarking-study-highlights-reit-performance
- 5. Source: Nareit, FactSet. Data as of December 2022. Total Stock Market: Dow Jones U.S. Total Stock Market Index; Large Cap: S&P 500; Mid Cap: S&P 400; Small Cap: S&P 600; Growth: Russell 1000 Growth; Value: Russell 1000 Value; Tech: Nasdaq Composite; International: MSCI EAFE; REITs: FTSE Nareit All Equity REIT Index
- 6. Examples of studies within the stated range include: Ibbotson Associates, Morningstar, and Wilshire Funds Management.
- 7. Source: FTSE Nareit All Equity REIT Index, April 2023
- 8. Source: Nareit sponsored study by Morningstar, 2023

IMPORTANT: These facts exclusively address stock exchange-listed Equity REITs. To learn how this type of REIT differs from a Mortgage REIT, and how listed REITs differ from non-listed REITs, see the SEC Investor Bulletin Real Estate Investment Trusts (REITs) available at http://sec.gov/investor/alerts/reits.pdf. REIT investments are not suitable for all investors. Past performance is no guarantee of future results.

Unless otherwise indicated, REIT data presented are historical performance data which are derived from, and apply only to, publicly traded securities. While such data are believed to be reliable when prepared or provided, such data are subject to change or restatement. Nareit does not warrant or guarantee such data for accuracy or completeness, and shall not be liable under any legal theory for such data or any errors or omissions therein. See https://www.reit.com/reit/terms-and-conditions-use for important information regarding this data, the underlying assumptions and the limitations of Nareit's liability therefor, all of which are incorporated by reference. Performance results are provided only as a barometer or measure of past performance, and future values will fluctuate from those used in the underlying data. Any investment returns or performance data (past, hypothetical or otherwise) shown herein or in such data are not necessarily indicative of future returns or performance.

This information is solely educational in nature and is not intended by Nareit to serve as the primary basis for any investment decision. Nareit is not acting as an investment adviser, investment fiduciary, broker, dealer or other market participant and does not intend this publication to be a solicitation related to any particular company, nor does it intend to provide investment, legal or tax advice. Any investment returns or performance data (past, hypothetical, or otherwise) are not necessarily indicative of future returns or performance. ©2023 Nareit® is the exclusive registered trademark of Nareit®.

All other brand names and trademarks referenced herein are property of their respective owners.

Nareit® is the worldwide representative voice for REITs and publicly traded real estate companies with an interest in U.S. real estate and capital markets. Nareit's members are REITs and other businesses throughout the world that own, operate, and finance income-producing real estate, as well as those firms and individuals who advise, study, and service those businesses. This information is solely educational in nature and is not intended by Nareit to serve as the primary basis for any investment decision. Nareit is not acting as an investment adviser, investment fiduciary, broker, dealer or other market participant. Past performance is no guarantee of future results. It is important to note that REITs may not be suitable for all investors.



Nareit | 1875 | Street, NW | Suite 500 | Washington, D.C. 20006 | 800-3-NAREIT | reit.com

Morningstar® Fact Sheets | Market Commentary

reit.com/quickfacts

11 CLOSE X